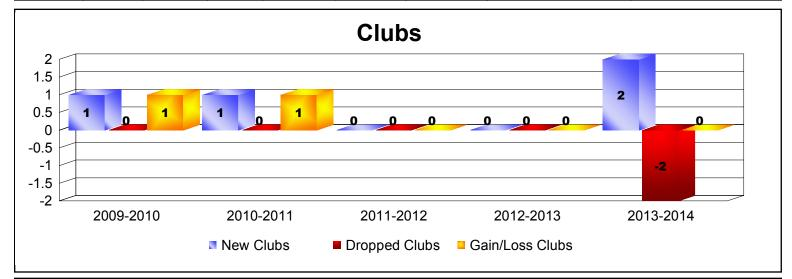
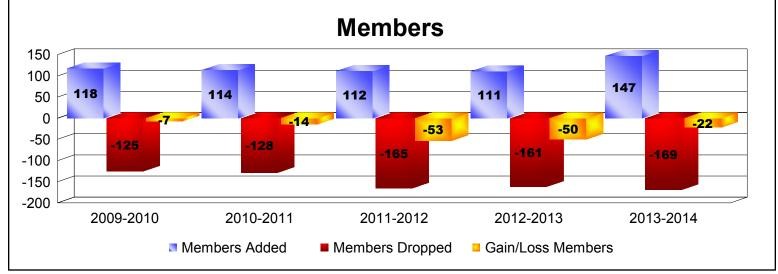
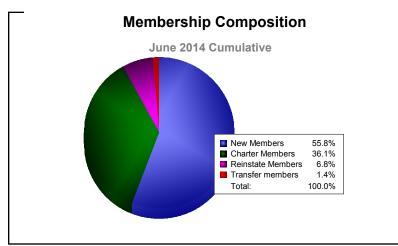
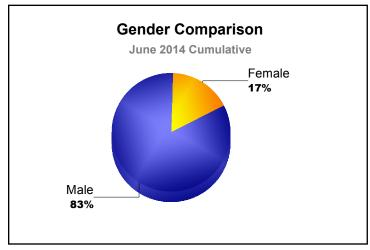
District 9 MC As of June 2014 Cumulative

Year	New Clubs	Dropped Clubs	Gain/ Loss Clubs	New Members	Charter Members	Reinstate Members	Transfer Members	Total Member Added	Total Members Dropped	Gain/ Loss Members
2009-2010	1	0	1	91	22	1	4	118	-125	-7
2010-2011	1	0	1	78	30	3	3	114	-128	-14
2011-2012	0	0	0	95	0	9	8	112	-165	-53
2012-2013	0	0	0	98	0	6	7	111	-161	-50
2013-2014	2	-2	0	82	53	10	2	147	-169	-22
Average	1	0	0	89	21	6	5	120	-150	-29









MBR0065 Page 1 of 1 9/2/2014 12:31:06PM